

# Openwork Graphene C2 Moderately Cautious Model Portfolio

### Portfolio Objective

The portfolio is designed for an investor who falls between the cautious and balanced attitude to risk categories. This is someone with limited experience of investments products, but does show some interest in keeping up to date with financial matters. They will have an understanding that in general terms investment products should be held for a minimum period of five years. They will have a preference for outcomes that have a degree of certainty, although they will understand that their investments could rise or fall.

The portfolio is invested in a range of Omnis funds managed by highly regarded specialist fund managers who are experts in a particular field.

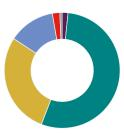
# Strategic Asset Allocation

UK Equities	25.00%
US Equities	12.50%
Other Developed Market Equities	12.50%
Emerging Markets Equities	5.00%
UK Government Bonds	19.50%
UK Corporate Bonds	8.00%
Global Bonds	10.00%
Alternative Investments	7.50%



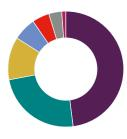
#### Asset Breakdown

Cash	1.64%
Equities	54.23%
Sovereign Bonds	28.37%
Corporate Bonds	13.04%
Other Bonds/Derivatives	2.09%
Mutual Funds	0.64%



#### Geographic Distribution

UK	47.99%
North America	24.04%
Europe ex UK	11.98%
Japan	6.44%
Asia Pacific ex Japan	4.81%
Emerging Markets	3.62%
Global	1.12%



#### Risk Range

The Openwork Partnership will risk-rate investors based on their answers to a number of questions and appropriate validation.



#### This portfolio is risk-rated as Moderately Cautious

Launch Date	01 May 2019
Yield	
The anticipated yield for this portfolio is	2.66%
Annual Management Charge	
The annual management charge for this portfolio is	0.58%
Ongoing Charges Figure	
The Ongoing Charges Figure for this portfolio is	0.62%
Portfolio Holdings	
Omnis UK All Companies Fund Franklin Templeton Investments	11.25%
Omnis Income & Growth Fund Jupiter Asset Management	12.50%
Omnis UK Smaller Companies Fund Franklin Templeton Investments & Fidelity International	1.25%
Omnis US Equity Leaders Fund T.Rowe Price	11.25%
Omnis US Smaller Companies Fund T.Rowe Price	1.25%
Omnis European Equity Leaders Fund Fidelity International	2.00%
Omnis European Equity Opportunities Fund Barings	2.00%
Omnis Japanese Equity Fund Schroder Investment Management	6.00%
Omnis Asia Pacific (ex. Japan) Equity Fund Veritas Asset Management	2.50%
Omnis Global Emerging Markets Equity Leaders Fund Fidelity International	2.50%
Omnis Global Emerging Markets Equity Opportunities Fu Lazard Capital Management	ind 2.50%
Omnis UK Gilt Fund Columbia Threadneedle Asset Management	19.50%
Omnis Sterling Corporate Bond Fund Columbia Threadneedle Asset Management	8.00%
Omnis Global Bond Fund Western Asset Management	10.00%
Omnis Diversified Returns Fund Fulcrum Asset Management	3.50%
Omnis Short-Dated Bond Fund AXA Investment Managers	2.00%
Omnis Absolute Return Bond Fund Hermes Investment Management	2.00%
-	

### Discrete Annual Performance (as at 31 March 2024)

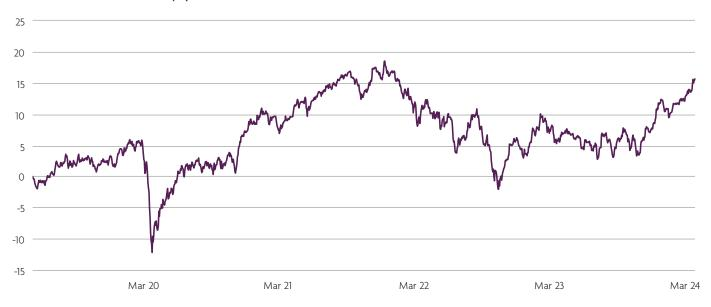
	31/03/2023	31/03/2022	31/03/2021	31/03/2020	31/03/2019
	31/03/2024	31/03/2023	31/03/2022	31/03/2021	31/03/2020
Portfolio	8.64%	-5.16%	2.47%	17.94%	-

The above figures show the indicative performance of the portfolio, which includes all asset allocation trades. Your individual performance will depend on the date of your investment.

When investing, it is always important to take a medium to long-term perspective. This is because shorter term periods can be much more volatile and deliver lower and sometimes negative returns, as illustrated by the rolling 12-month periods shown above.

Source: FE Analytics, total return bid-bid annualised (to 31 March 2024), after ongoing fund charges.

## Performance Since Launch (%)



Source: Openwork internal model, data to 31 March 2024.

#### **Cumulative Performance**

	1 Month	3 Months	6 Months	Year to date
Portfolio	3.17%	3.03%	9.07%	3.03%

	1 Year	3 Years	5 Years	Since launch
Portfolio	8.64%	5.58%	-	15.65%

Source: FE Analytics, data to 31 March 2024.



Past performance is not a guide to future performance. The value of an investment and any income from it can fall as well as rise as a result of market and currency fluctuations. You may not get back the amount you originally invested.

OTHER IMPORTANT INFORMATION: This document is issued by The Openwork Partnership, a trading style of Openwork Limited which is authorised and regulated by the Financial Conduct Authority (www.fca.org.uk) in the UK. Openwork's registered office is Auckland House, Lydiard Fields, Swindon, SN5 8UB, Company No: 4399725. This document does not constitute an offer or invitation to any person, nor should its content be interpreted as investment or tax advice for which you should consult your adviser. The information and opinions it contains have been compiled or arrived at from sources believed to be reliable at the time and are given in good faith, but no representation is made as to their accuracy, completeness or correctness.